FOLIO Meetups

This document describes the process for organizing and running a FOLIO Day and includes the process for organizing the event, a timeline, sample text for event description, invitations and other emails and a sample agenda. Contact <u>Rachel Fadlon</u>, FOLIO Community Outreach, EBSCO, for help with event logistics, acquiring speakers, registration page, creating and sending email and collateral requests and any other issues. Rachel can also assist in creating successful agendas and offer feedback on what has worked (and not worked) at past FOLIO meetups.

Process for Organizing

- 1. Identify a host organization and determine who is covering costs
- 2. Identify a contact person at the organization
- 3. Choose a date
- 4. Find out the venue/room specifics Needed for registration setup
 - a. Room name / location
 - b. Room capacity based on room setup
 - c. AV included? If so, what is the setup?
- 5. If the meetup is tied to a conference and a meeting room is being requested
 - a. The following conferences require contacting the Conferences Manager
 - i. ALA, ALAMW, ER&L, Charleston, ACRL Kate Waldron
 - ii. PLA, AASL, OLA Amy O'Keeffe
 - iii. Additional conferences where we would book outside of the conference management team
 - 1. Code4Lib, Access Canada Rachel Fadlon
 - 2. For conferences outside of the US, please contact Rachel Fadlon
- 6. Agree on agenda
- 7. Enlist speakers
 - a. Librarians
 - b. Developers
 - c. Vendors
- 8. Get bios of speakers
- 9. Create a written description of the event
- 10. Create an event registration page (Eventbrite)
 - a. Need to send the following information to Rachel:
 - i. Event Title
 - ii. Location Venue, address, room location and room name
 - iii. Start Time / End Time / Time Zone
 - iv. Event Description
 - v. Organizer Name if applicable / Organizer Description if applicable
 - vi. Tickets When tickets should be available when should tickets close # of tickets number of tickets should be based on room capacity and room setup
 - vii. Message for order confirmation page:
 - 1. e.g., Thanks for registering. Don't forget to keep your tickets handy, either in the Eventbrite app or print them out and bring them with you.


- viii. Customize Email
 - 1. Tell your attendees what they should bring to the event, and include information about your refund policy. If you're hosting an online event, you can provide webinar instructions in this section.
- 11. Provide Rachel Fadlon with messaging information for the event:
 - a. Organizational Twitter handle
 - b. Individuals' Twitter handles (who want to be mentioned)
 - c. Event hashtag: #FOLIODays, #FOLIO_Location
- 12. Send out a save the date
 - a. FOLIO has an email system. Please coordinate with Rachel, who can help with sending out all email communications.
- 13. Coordinate event logistics
 - a. Room Set-up Send requests if allowed (see below)
 - b. AV requirements
 - i. Standard Screen, projector, projector stand if small meet-ups, no sound required
 - c. Food reservations Who is the onsite contact? Order basics, coffee and light refreshments for AM, sandwich buffet for lunch, coffee and light refreshments for PM
 - d. Giveaways/collateral Find out if any different type of item is needed Post-Its, Sharpies, Flyers, Pens, Stickers, Banner stand
 - i. Available FOLIO materials include: FOLIO pens, stickers, flyers
 - 1. International requests for materials need to be made at least 3 weeks in advance of the event
 - 2. Requests for events in the US should be made at least 2 weeks in advance of the event
- 14. Send out invitation
- 15. Pull guest list on a bi-weekly then weekly basis, send to those who are participating in the meetup
- 16. Send out reminder email with more details
- 17. Send out last reminder email with full schedule
- 18. Ship out items note timeline below for appropriate timeframes
- 19. Send final guest list
- 20. Identify who will take photos and post to social media during event (using hashtags)
 - Send photos to <u>kathleen@folio.org</u>
- 21. Hold event
- 22. Send out thank you email add attendees to FOLIO newsletter list
- 23. Send list of people who attended
- 24. Send a summary of the event for use in newsletters, action items for follow up, and ideas and feedback from the event

Recommended Timeline

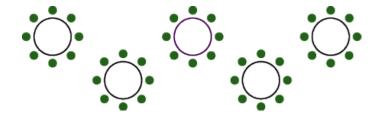
Month	Week	Tasks
3 months before event		Identify a host organization and determine who is covering costs Identify a contact person at the organization Choose a date Send Email #1 - save the date
2 months before event		
		 Find out the venue/room specifics Confirm agenda Enlist speakers Get bios of speakers Create a written description of the event Provide Rachel Fadlon with messaging information for the event Create an event registration page Get a biweeky report on registered attendees from Rachel Send Email #2 - highlighting speakers
1 month before event		Coordinate event logistics: room setup, AV requirments, food reservations, supplies and collateral Get a weekly report on registered attendees from Rachel
	3 weeks before	For international events: send request for materials
	2 weeks before	For events in North America: send requests for materials
	1 week before	Identify who will take photos and post to social media during event and notify Rachel Send Email #3 - event reminder
Event	Event	Take photos Send photos to kathleen@FOLIO.org
	1 week after	Send Email #4 - thank you Send list of people who attended to rachel@folio.com Send a summary of the event for use in newsletters, action items for follow up, and ideas and feedback from the event to rachel@FOLIO.org

Meeting Room Set-ups and Styles


Auditorium Style Appropriate for short lecture or larger groups that do not require extensive note-taking. Not conducive for Catering.



Banquet Style - Used for meals and small groups discussions. 5' rounds seat eight people comfortably.

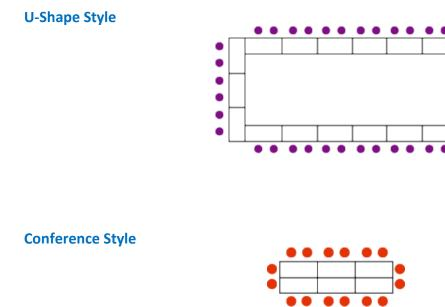


Hollow Square Style - Appropriate for groups fewer than 40 where there is a group leader or panel seated at the head of the set up. Ok with catering.



Classroom - Most desirable for long lectures. For large numbers tables will need to be rented. Ok with catering.

•••	
 •••	



Sample Agendas

The following are examples of agendas that have been used successfully. Organizers should feel free to build an agenda that works for their event and can take sections of various agendas to meet their needs.

Agenda 1

8:00-9:00 - Initial gathering, registration, coffee

- 9:00-10:00 Welcome by host institution and opening presentation
- 10:00-10:45 Keynote FOLIO, Community and Innovation

10:45-11:00 - Break

- 11:00-12:00 FOLIO Roadmap, Development and Architecture
- 12:00-13:00 Lunch
- 13:00-13:45 Speaker Library
- 13:45-14:15 Speaker Vendor/partner
- 14:15-14:45 Speaker Developer
- 14:45-15:00 Break
- 15:00-15:45 Breakouts into groups for discussion on FOLIO topics:
 - World Cafe concept (topics given in short bursts of time for quick thought generation)
 - Community Involvement
 - Local events
 - Planning for engagement
 - Key questions about adoption
 - Risks
 - Benefits

15:45-16:00 - Report out from World Cafe session

16:00-16:15 - Closing remarks

Agenda 2

9:00-10:00 Registration/Coffee 10:00-10:15 Welcome 10:15-11:15 Meet FOLIO 11:15-12:00 How it works 12:00-13:00 Lunch 13:00-13:30 Community 13:30-14:15 Group Chat 1: Systems - Where are today's systems lacking? What is prohibiting innovation in the automation market? 14:15-15:00 Group Chat 2: Workflows - Which library workflows are in most need of innovation? Which NEW library services can we imagine? 15:00-15:45 Group Chat 3: Collaboration - Where are best opportunities for collaboration? In what ways can this community benefit from other regions, and what advances does this region have to share with other regions? 15:45-16:00 Caffeine Break 16:00-16:45 Group Sharing 16:45 Closing Remarks

Agenda 3

9:00-10:00 Registration / breakfast 10:00-10:30 FOLIO 101 10:30-11:00 FOLIO the platform, the process, the product – what, how, and why 11:00-11:10 Break 11:10-11:30 FOLIO community engagement 11:30-12:00 FOLIO for small and mid-size libraries 12:00-13:00 Lunch 13:00-14:00 Breakout Sessions:

- Technical and architecture
- Opportunities/Priorities/Input for small and mid-size libraries
- Shaping Flexible Futures
- Re-imagining 21st Century
- Information Systems
- New approaches to resource management: cataloging, schemas, linked data opportunities

14:00-15:00 Wrap-up and actions

Sample description of event:

Imagine a community working together to develop technologies that meet the unique functional needs of each library today, while positioning libraries to grow and evolve into the future. In this one-day symposium, discuss the FOLIO project, a community collaboration to develop an open source platform that will support traditional library management functionality and is built for innovation. Join fellow librarians as we explore the future of library technology.

Sample text of Save the Date email:

Imagine a community working together to develop technologies that meet the unique functional needs of each library today, while positioning libraries to grow and evolve into the future. FOLIO uniquely fosters deep collaboration between libraries and vendors in order to share understanding and to

instantiate, promote, facilitate, deliver and sustain a modern approach to library technology infrastructure. FOLIO community members function as peers, each having a particular role and expertise to bring to the collaboration.

Join fellow librarians as we explore the future of library technology. Discuss the FOLIO project, a community collaboration to develop an open source platform that will support traditional library management functionality and is built for innovation. Help envision the future of your library.

Event Title Date Time Location

Featured presenters:

Name, Title, Institution

Be a part of the future of libraries.

Hosted by _____

Sample text of invitation email:

You Are Invited Event Title Date Time Location

Imagine a community working together to develop technologies that meet the unique functional needs of each library today, while positioning libraries to grow and evolve into the future. In this one-day symposium, discuss the FOLIO project, a community collaboration to develop an open source platform that will support traditional library management functionality and is built for innovation. Join fellow librarians as we explore the future of library technology.

Speakers:

Name, Title, Institution

Panelists:

Name, Title, Institution

Hosted by _____

[Click to RSVP - with a link to the event page]

Sample text of Thank You email

Nice meeting you!

[photo from event]

Thank you for attending the [event name], and thanks to ______ for hosting.

To learn more about FOLIO, please visit FOLIO.org.

If you enjoyed the event, please see <u>our calendar</u> to find more events and webinars.

Did the event get you so excited that you want to know how you can participate in the project? <u>Click</u> <u>here</u> to learn how you can get involved.