

#### Overview

The FOLIO project is a community collaboration of libraries, developers and vendors working together to develop an open source Library Services Platform (LSP) designed for innovation.

#### Table of Contents

The Brand	4
Logo	5
Logo: Community Partner	6
Color Scheme	7
Typography	8
Bee Icon	9
Honeycomb	10
Honeycomb: Hexagon	11
Photography	12
lcons	14
Web	15

#### The Brand

The writing style for FOLIO collateral should be conversational in tone and less formal. It should be representative of an open source project: clear and inviting.

The brand should always be in all caps when writing it out – FOLIO – since it is an acronym (the Future of Libraries is Open).



The logo is meant to present FOLIO as an open source project. The logo and branding in general is intended to come across as more playful and less corporate. The bee makes use of existing branding, especially the honeycomb pattern.



FOLIO Full Color



Black Version (B&W)



Dark Gray



White Version (B&W)

### Logo: Community Partner

Stacked



FOLIO Full Color



Dark Gray



Black Version (B&W)



White Version (B&W)

Horizontal



FOLIO Full Color



Dark Gray

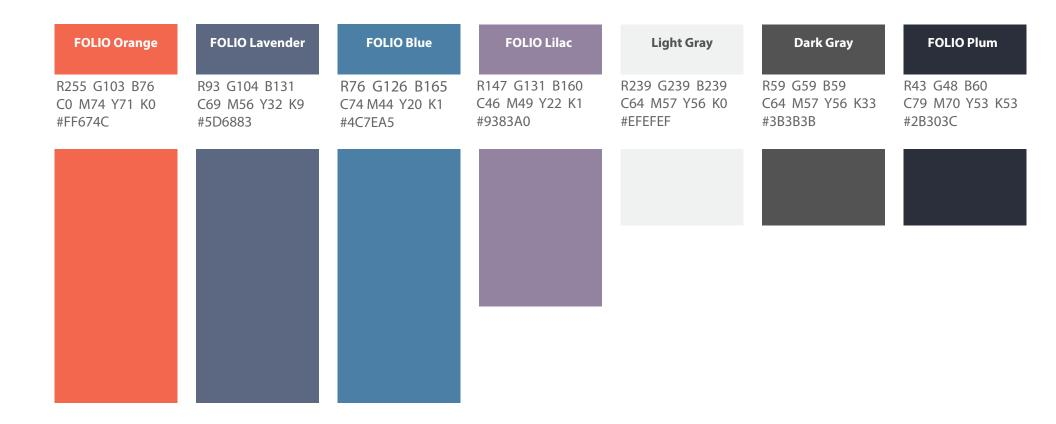


Black Version (B&W)



White Version (B&W)

#### Color Scheme



## Typography

Gibson LIGHT is the primary font for FOLIO and all of its products.

Light is used for the largest header, body copy and subheads.

Gibson LIGHT

ABCDEFGHIJKLMNOPQRSTUVWXYZ

abcdefghijklmnopqrstuvwxyz

1234567890

!@#\$%&?"

Gibson Regular is used in body copy when the font is reversed (white) on a dark background.

Also used when font is smaller than 9 pt for readibility.

Gibson REGULAR

ABCDEFGHIJKLMNOPQRSTUVWXYZ abcdefghijklmnopqrstuvwxyz 1234567890

!@#\$%&?"

Gibson Semibold is used occasionally in call-outs or for emphasis.

**Gibson SEMIBOLD** 

ABCDEFGHIJKLMNOPQRSTUVWXYZ abcdefghijklmnopqrstuvwxyz 1234567890

!@#\$%&?"

#### Bee Icon











FOLIO Orange

FOLIO Lavender

Dark Gray


Black Version (B&W) White Version (B&W)

#### **BEE Color**

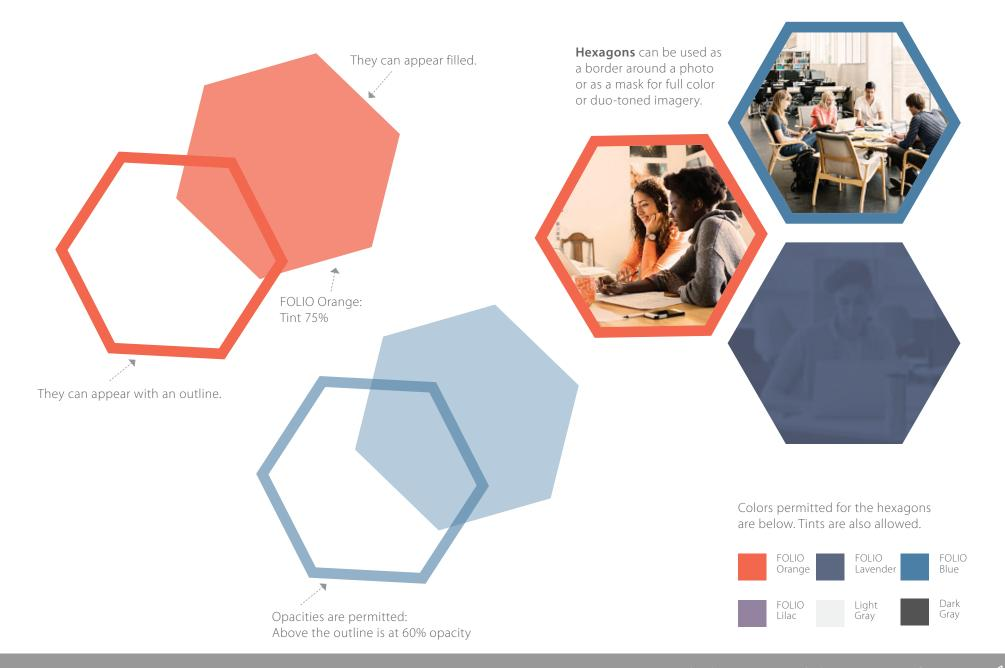
Above are the only acceptable color choices for the bee icon.

# Honeycomb

FOLIO honeycomb patterns



# Honeycomb: Hexagons



## Photography

All photography should appear candid and natural. The people in the photo should not make eye contact with the audience. People should appear to be happy and engaged. Photos of groups should demonstrate collaboration. The tone of the photos should be warm and if possible color one element in the photo with FOLIO Orange.

























## Photography

Only **FOLIO Lavender** & **FOLIO Blue** should be used for duo-tone images.



FOLIO Lavender (Multiply) Over B&W photo

FOLIO Lavender



#### Icons



















An icon should be one color only, using the options below. Groups of icons must all be the same color.

When possible, used curved edges over sharp edges.









TYPOGRAPHY FOR DESKTOP

H1: Page Title 44/52 Light

H2: Example, Section Titles 34/48 Light

H3: Example, Persona Section Titles 28/38 Regular

H4: Example, Hero Banner Copy 22/32 Regular

H5: Example, Persona Descriptions 18/30 Light

H6: Example, Image Captions

LABEL: EXAMPLE, TYPE OF EVENTS 14/21 Regular


Body copy and in-paragraph links: 16/30 Regular

Lorem ipsum dolor sit amet, consectetur adipiscing elit. Donec quis convallis orci. Vestibulum varius, velit in varius cursus, nisi sem tincidunt neque, malesuada convallis turpis est sit amet dolor. Curabitur scelerisque ex ex, at lacinia risus dapibus tempus.

Links: Curabitur scelerisque 16/24 Semibold

Links: Curabitur scelerisque (HOVER) »

Links: Platform & Roadmap 22/32 Semibold



#### Web